

M.R. CITI PUBLIC SCHOOL

BHADDI ROAD, BALACHAUR (S.B.S. NAGAR)

Ph.: 01885-291002, 78148-19100 www.mrcitisrsecschool.co.in

Every child is a different kind of flower. All together they make this world a beautiful garden. So, Nurture them and care for them.



Dear Parents

Kindly note that summer vacations for your ward will be 30 May to 2 July 2023. School will reopen on 3 July 2023 at usual time. We are sharing with you few parenting tips which will help your ward to be civilized and achieve their goals in coming time.

PARENTING TIPS

- 1. Respect your child.
- 2. Show unconditional Love.
- 3 Adapt and adjust with time.
- 4. Motivate and appreciate.
- 5. Avoid harsh Behaviour.
- 6. Set routine for your child.
- 7. Be stead fast with your child.
- 8. Develop healthy dietary habits.
- 9. Cultivate your child's Independence.











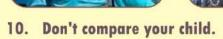












- 11. Be a friend to your child.
- 12. Spend quality time with your child.
- 13. Stay connected to school.
- 14. Talk good about school & teachers.
- 15. Use refined language with your child.
- 16. Monitor your child and behavioural aspect.
- Create a disciplined & positive environment at home.
- 18. Encourage your child.

Hoping for Your Positive Response and Cooperation.

Regards Principal




M.R. CITI PUBLIC SCHOOL, BALACHAUR

Ph: 01885-291002, 78148-19100

CLASS: Nursery

Holiday Homework



Summer. Summer is almost here. Time for fun and big cheer What do we see when we think of summer. Red, Orange and Yellow Staying home, playing games Being happy and mellow Going, away to summer camp, And naps under the sun!!!!



WOW!! Summer Break is here!!!

Summer vacations are just round the corner. Don't just sit and watch television. Let your creativity flourish in some simple yet fun filled activities. To keep our little ones busy with some creative and constructive activities, we are sending a few assignments that would help the children get a grasp of the work done in the school. Parents are advised to guide, motivate and facilitate their children to complete their holiday homework.

The summer break begins from 30th May 2023 (Tuesday) to 2 July and the school will reopen on 3rd July 2023 (Monday), at usual time.

Here is a list of to do things and some written assignments. Complete them and submit your work to your class teacher on the first day of school.

1) Tasks to do

Follow a proper schedule:-

- Get up early in the morning and go for a morning walk.
- Count the Number of trees, cars, stones, flower etc.
- Spend time with nature when you go for a morning walk.
- Do eyes rotation, deep breathing and tapping exercises as taught in the class.
- Play any game with your parents / siblings.
- 2) Make your child more independent by teaching him/her various activities like



- Let child learn to speak his/her name and know the meaning of his/her name.
- Memorize contact No. of your parents and your address.
- Learn eating manners.
- Learn to say Thank You, Sorry, Please
 - Buttoning his / her shirt.
 - Packing his / her school Bags.
 - Tying his / her shoe laces.
 - Keeping his/her belongings back in place.
 - Laying the table for dinner.
 - Arranging shoes in the shoe rack.
 - Filling the water bottles.

3) Let's Converse in English and follow good habits.

- How are you? I'm good. Thank You.
- I am thirsty. Please give me Water.
- Please, open/close my tiffin / bottle.
- I am hungry. Please give me food.
- I have finished my work/ food.
- Please, switch off/ on the light / fan.
- Brushing teeth twice daily.
- Combing hair regularly.
- Washing hands before and after meals.
- Trimming the nails and keeping them clean.

SPEAKING SKILLS:-

Parent's should help their ward to speak in English.

Speak with your ward in English

The teachers are trying to encourage the children to use simple words and sentences like:-

- i. May I come in ma'am?
- ii. May I drink water?
- iii. May I go to the washroom?
- iv. Please open my lunchbox.
- v. Please give me a Pencil.
- vi. Please give me an eraser.
- vii. Please tie my laces.

> MAGIC WORDS:-

A child should learn and use magic words like:-

Excuse me	Sorry	❖ Please
Lovely day	Fabulous day	❖ Welcome

ORATORY SKILLS:-

- Self-Introduction: Knowing about one self is the most important thing at this tender age of learning! To further build the confidence amongst children let's start by teaching them how to introduce themselves. So make your child learn the following:
 - Q1.What is your name?
 - Q2.Who are you?
 - Q3. How old are you?
 - Q4. Name the parts of body?
 - Q5. How many eyes do you have?
 - Q6. How many nose do you have?
 - Q7.In which class do you read?
 - Q8.What is the name of your school?

Story:- Learn The Thirsty crow

• Counting:- 1 to 10 Oral counting

READING SKILL:-

- English: Book Reading: Letter A to D and recognize pictures related to letters.
- Maths:- Shape:- Circle, Star
 - Counting and recognition 1 to 10
- EVS:- Book reading:- Page number:- 2 to 5(All about me)
 - Page No 16 18 (Paste the family pictures and Home Picture)

RHYMES WORK:-

Learn Rhymes with gestures

* Twinkle Twinkle	Johny Johny	Chubby cheeks, Cobbler cobbler
मेरी नानी	मेरी गुड़िया	🍫 मछली रानी

WRITING SKILL

(ENGLISH):- PRACTICE WORKSHEET:-

Page No:- 4	Standing Line	I
5	Standing line	I
8	Sleeping line	
9	Sleeping Line	
10	Slanting line	/
11	Slanting line	
15	Slanting line	
16	Slanting line	\
18	Curve	(
20	Curve	D.

MATH'S: - PRACTICE WORKSHEET

Page No:- 5	Standing line	I
6	Sleeping	<u> </u>
7	Slanting line	≠
52	Colour in Big object	
80	Colour in Star	☆
81	Colour in Mango	
82	Colour in Mango	
85	Colour in bigger object	
86	Colour in smaller object	

*** ACTIVITY CORNER:-**

World Environment Day (5 June):-

Every child sow a seed in a pot and they will see how a plant grows. Water the plant daily. Click a picture with their pot and paste it on their drawing.



Water your plants Activity:-

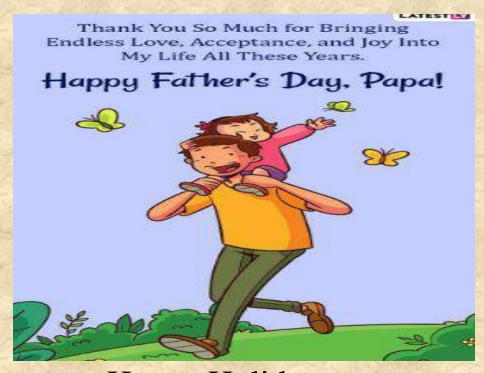
Children will water their plants with the help of their parents. They can make a water pump form waste bottle and make small holes it then water the plant.



on

Father Day Activity:-

Wish your father 'Happy Father's Day' by thanking him for everything and hug him. Make card with the help of your mother and give it to your father as a token of love and paste it in your plain drawing.



Happy Holidays

Coordinator Principal